Central West BCU Update for the Westminster City Council Audit and Performance Committee

2022

BCU Update

- Five strands operate in in Central West BCU; Response, Neighbourhoods, Safeguarding, Investigations and HQ interconnectivity between strands is vital to continued success
- Partnerships continued to be strengthened with dedicated points of contacts.
- As COVID restrictions end the Borough has seen a significant rise in foot fall throughout particularly in the West End
- A commensurate rise in robbery and violence occurred and although it never reached pre-lockdown levels considerable assets and a change in AW deployments has succeeded in preventing any further rise

Borough Commander's Priorities

- 1. Health and Wellbeing of our people
- 2. Professionalism & Standards
- 3. Reduce violence
 - a) Knife Injury Victims U25, Guns & Gangs
 - b) Robbery
 - c) Violence Against Women and Girls Domestic Abuse & Public Space Sexual Assault
- 4. Improve detection rate
 - a) Robbery
 - b) Rape
 - c) Knife crime
- 5. Improve public trust
 - a) Trust and Confidence through engagement & enforcement
 - b) Burglary Crime Prevention & Satisfaction
 - c) Anti-Social Behaviour

Neighbourhood Policing Structure



James Johns

Inspector Westminster North Alistair Phillips Inspector Westminster South Chris Sadler

Royal Parks
Street Engagement Team

Chief Inspector NPT WEST Elise Gellatley

Inspector Kensington & Chelsea Tom Sincock

Inspector Hammersmith & Fulham Simon Crew Chief Inspector West End Partnership & Prevention Simon Brooker

Inspector Partnership & Prevention

Tony Beasley

Inspectors WEPPT

Lee Scott Aiveen McManus Greig Baker-Doyle Jon Greenwood Augustine Anyaegbuna

Partnership Working

Partnership working remains at the core of our policing activity

- Street Engagement Team (Focussing on the street population with the local authority and charity sector)
- Business Improvement Districts working hand in hand with the WEPPT and ward officers
- Licensing Team
- Volunteers work through Positive Action Initiatives and use of Volunteer Police Cadets
- The Strategic Community Safety Board has been set up between the MPS and WCC to identify and problem solve a number mutually agreed upon issues in partnership with each other and other organisations

Additional Policing Assets

Westminster has benefitted from support from non-AW BCU resources including:

- Territorial Support Group
- Violent Crime Task Force
- Roads & Traffic Policing Command
- Op Servator

From within AW BCU Westminster and particularly the West End:

- Violence Suppression Unit
- West End Proactive & Partnership Team uplift
- Response team deployments to hot spots

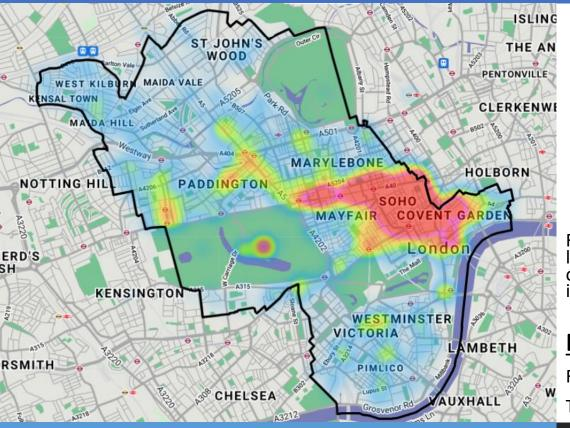
West End Proactive Partnership Team (WEPPT)

On the 6th of December the West End Proactive Partnership Team was uplifted to 190 PCs covering the West End, Covent Garden, Trafalgar and Leicester Squares, Oxford and Regent Street.

This enlarged team enhances our ability to tackle violence linked to the night-time economy, robbery, violence against women and girls, and ASB.

To tackle the increase in 'two wheeled' crime it employs a number of tactics and equipment including plain clothes proactive patrols, ebikes purchased with our partners and a focus on engagement with people who are potentially vulnerable to the four crime types mentioned above.

Total Notifiable Offences



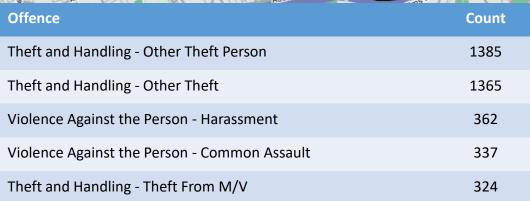
8,000												
7,000												
6,000												
5,000			$\overline{}$									
4,000			-									
3,000												
2,000												
1,000												
0												
	Jan	Feb	Mar	Apr	May	Jun	Jul	Aug	Sep	Oct	Nov	Dec
Previous	6,906	6,993	4,954	1,924	2,443	3,285	4,409	4,825	4,720	4,708	3,089	3,752
——Current	2,362	2,223	2,675	3,430	4,329	4,458	5,304	4,824	5,033	6,447	5,941	6,031
_								_				

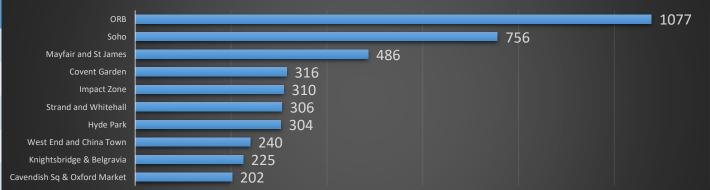
For December there were 6,031 offences, this is an increase of 60.74% compared to last year's 3,752 offences and an increase of 1.51% compared to November's 5,941 offences. Over previous rolling 12 months there were 53,057 offences, this is an increase of 2.02% compared to last year's 52,008 offences.

Peak Day & Times

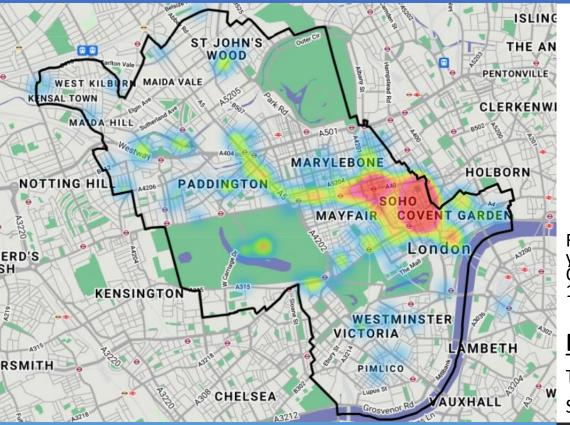
Friday (1,139) between 1600-0000hrs

Thursday (1,055) between 1700-2100hrs

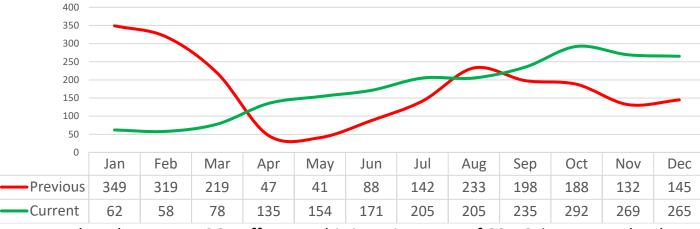




Robbery



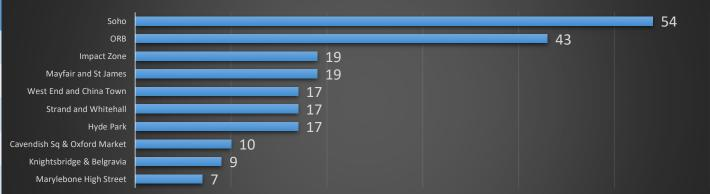
Offence	Count
Robbery - Personal Property	257
Robbery - Business Property	8



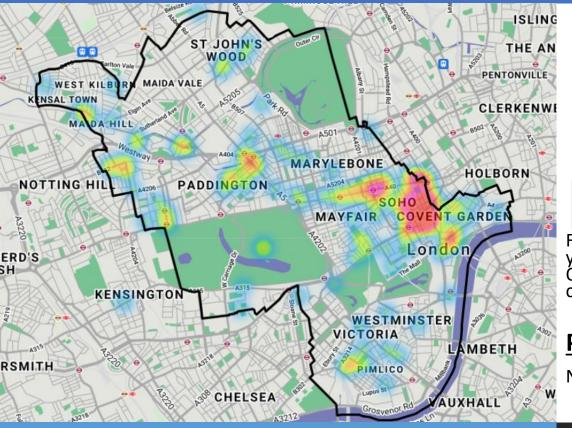
For December there were 265 offences, this is an increase of 82.76% compared to last year's 145 offences and a decrease of 1.49% compared to November's 269 offences. Over previous rolling 12 months there were 2,129 offences, this is an increase of 1.33% compared to last year's 2,101 offences.

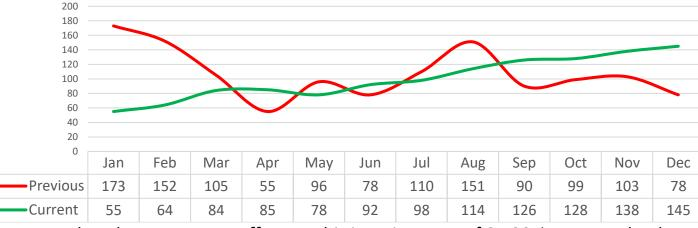
Peak Day & Times

Thursday (49) between 1500-1900hrs / 2000-2100hrs / 2300-0000hrs Saturday (46) between 0100-0500hrs



Overall knife crime



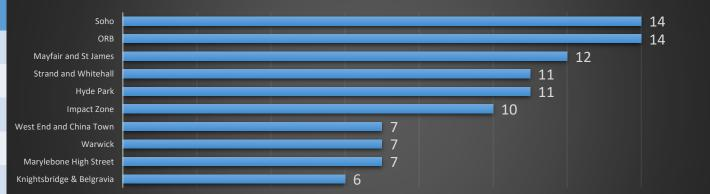


For December there were 145 offences, this is an increase of 85.90% compared to last year's 78 offences and an increase of 5.07% compared to November's 138 offences Over previous rolling 12 months there were 1,207 offences, this is a decrease of 6.43% compared to last year's 1,290 offences.

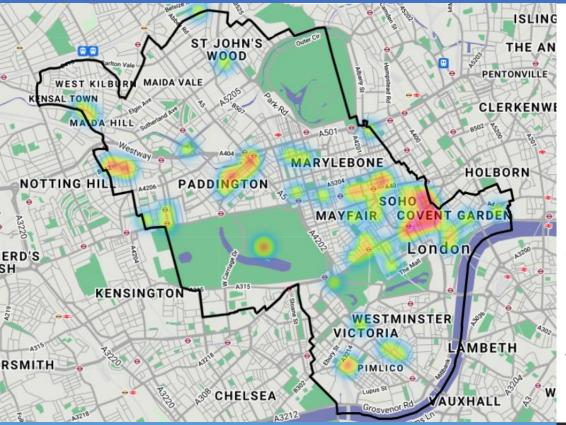
Peak Day & Times

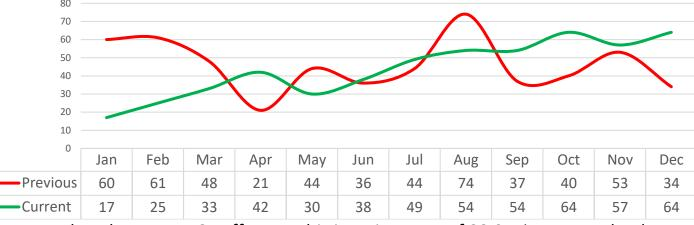
No peak days between 1800-2300hrs

Offence	Count
Robbery - Personal Property	62
Violence Against the Person - Offensive Weapon	25
Violence Against the Person - Harassment	18
Violence Against the Person - Serious Wounding	12
Violence Against the Person - Assault with Injury	7



Knife Crime – XI/XT



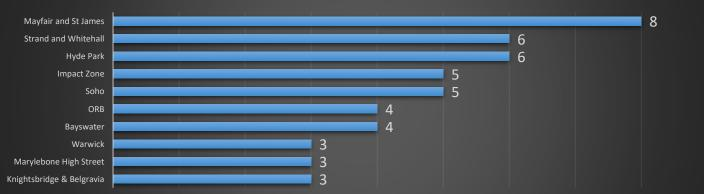


For December there were 64 offences, this is an increase of 88.24% compared to last year's 34 offences and an increase of 12.28% compared to November's 57 offences Over previous rolling 12 months there were 527 offences, this is a decrease of 4.53% compared to last year's 552 offences.

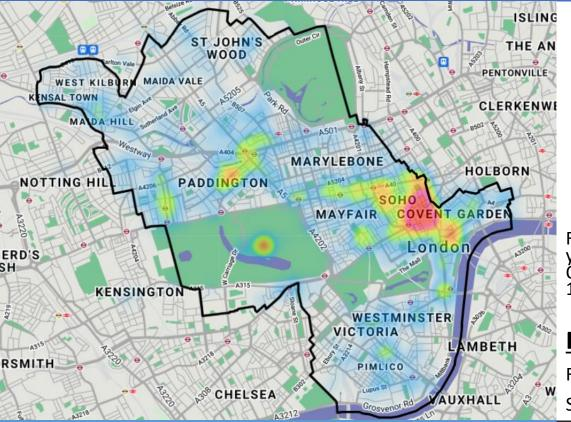
Peak Day & Times

Sunday (15) between 0300-0500hrs / 1500-1600hrs

Offence	Count
Robbery - Personal Property	33
Violence Against the Person - Serious Wounding	11
Violence Against the Person - Assault with Injury	6
Violence Against the Person - Harassment	5
Violence Against the Person - Offensive Weapon	2



Violence Against the Person Exl Domestic

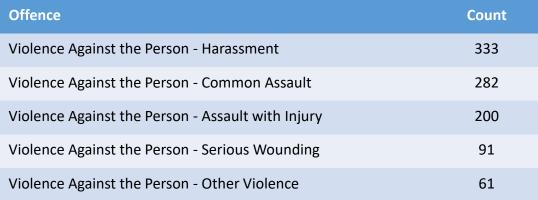


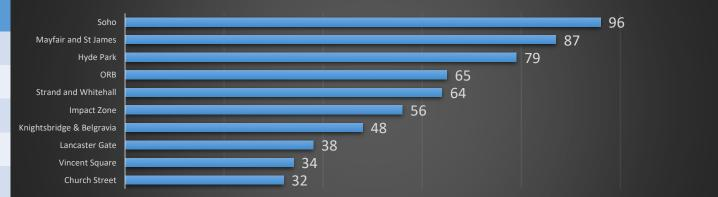
1400												
1200												
1000												
800 -												
600												
400												
200												
0												
	Jan	Feb	Mar	Apr	May	Jun	Jul	Aug	Sep	Oct	Nov	Dec
Previous	959	882	820	501	636	840	902	905	856	837	644	700
Current	512	519	668	766	841	968	1,173	1,048	994	1,145	989	968
			0.00	cc			•	٠	200/			

For December there were 968 offences, this is an increase of 38.29% compared to last year's 700 offences and a decrease of 2.12% compared to November's 989 offences. Over previous rolling 12 months there were 10,591 offences, this is an increase of 11.70% compared to last year's 9,482 offences.

Peak Day & Times

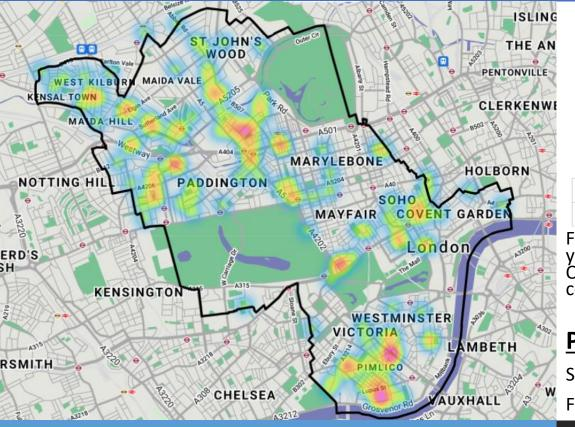
Friday (179) between 0000-0100hrs / 1500-1700hrs / 1800-0000hrs Saturday (170) between 1600-1900hrs / 2300-0000hrs

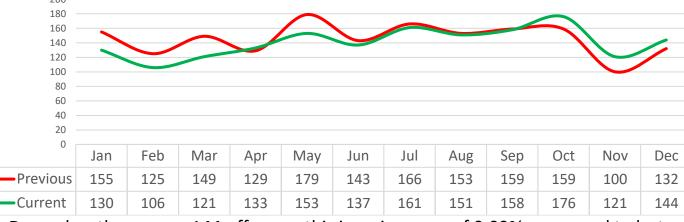




METROPOLITAN POLICE

Violence Against the Person - Domestic





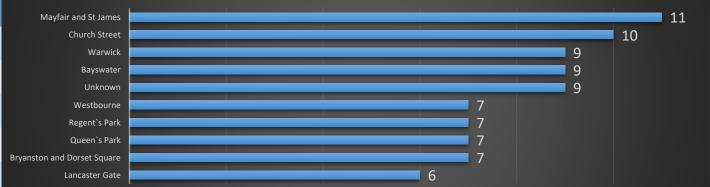
For December there were 144 offences, this is an increase of 9.09% compared to last year's 132 offences and an increase of 19.01% compared to November's 121 offences Over previous rolling 12 months there were 1,691 offences, this is a decrease of 3.32% compared to last year's 1,749 offences.

Peak Day & Times

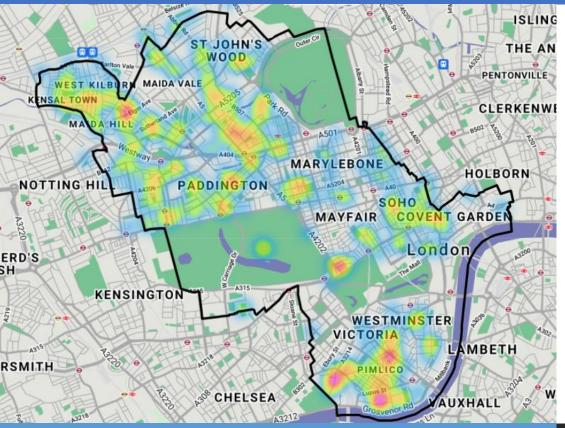
Sunday (27) between 0000-0400hrs

Friday (25) between 1600-1700hrs / 1900-2000hrs

Offence	Count
Violence Against the Person - Common Assault	55
Violence Against the Person - Assault with Injury	42
Violence Against the Person - Harassment	29
Violence Against the Person - Serious Wounding	16
Violence Against the Person - Other Violence	8



Domestic

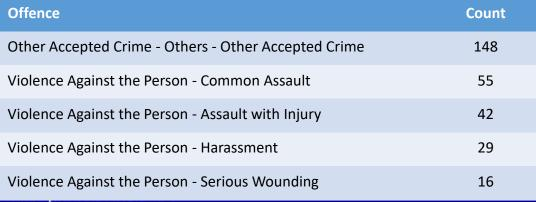


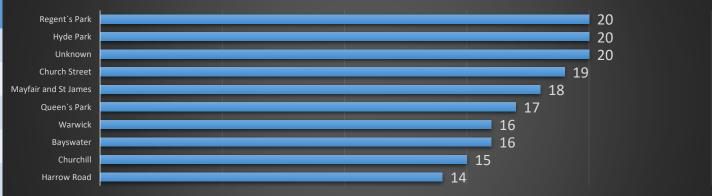
350												
300												
250												
200												
150												
100												
50												
0	Jan	Feb	Mar	Apr	May	Jun	Jul	Aug	Sep	Oct	Nov	Dec
Previous	320	260	328	324	359	329	334	323	318	324	265	289
——Current	300	246	268	307	304	310	343	301	338	345	293	312
_	_							_				

For December there were 312 offences, this is an increase of 7.96% compared to last year's 289 offences and an increase of 6.48% compared to November's 293 offences Over previous rolling 12 months there were 3,667 offences, this is a decrease of 2.81% compared to last year's 3,773 offences.

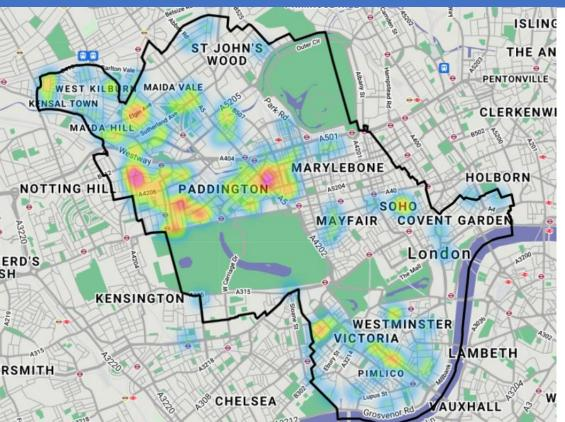
Peak Day & Times

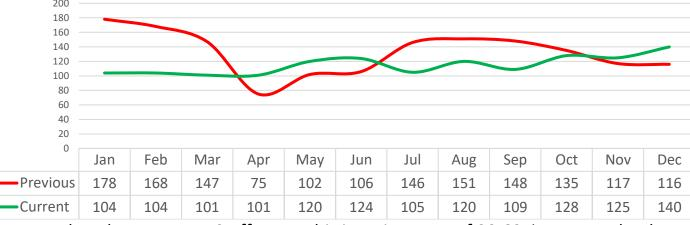
Friday (53) between 1100-1400hrs /1900-2000hrs Saturday (52) between 0000-0100hrs / 0400-0600hrs / 1200-1400hrs





Residential Burglary



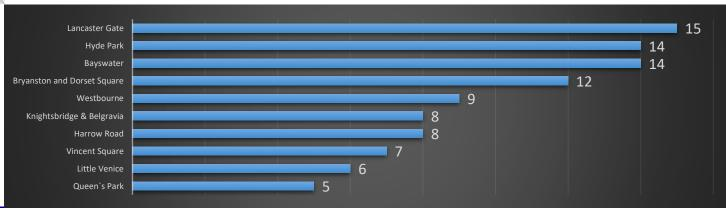


For December there were 140 offences, this is an increase of 20.69% compared to last year's 116 offences and an increase of 12.00% compared to November's 125 offences Over previous rolling 12 months there were 1,381 offences, this is a decrease of 13.09% compared to last year's 1,589 offences.

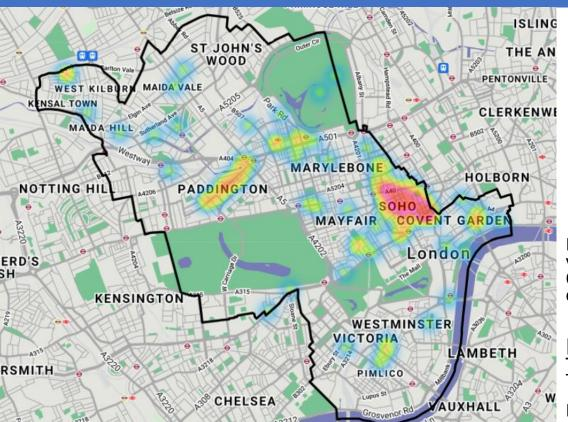
Peak Day & Times

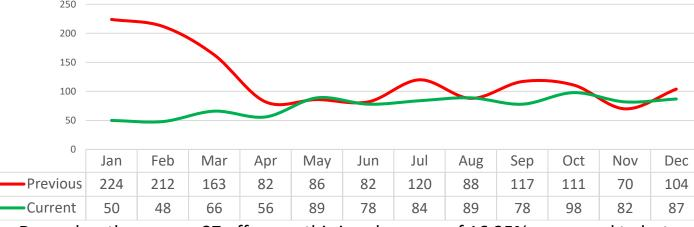
Wednesday (27) between 0000-0100hrs / 0900-1700hrs

Thursday (27) between 1700-2000hrs



Non Residential Burglary

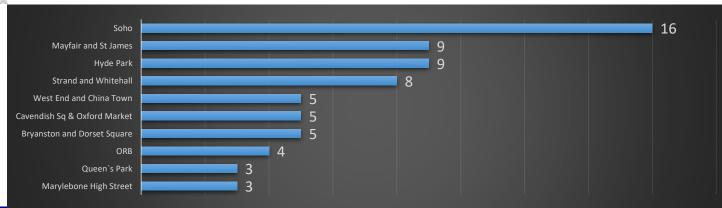




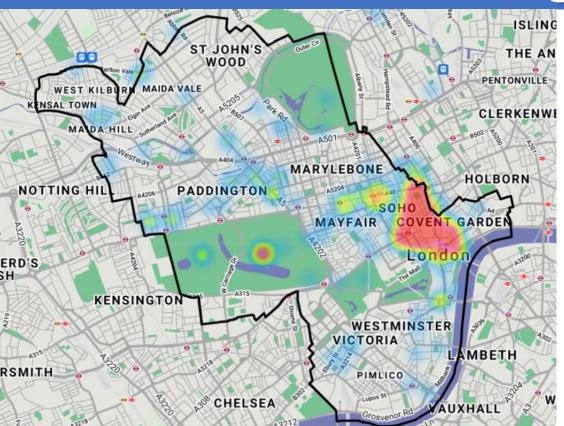
For December there were 87 offences, this is a decrease of 16.35% compared to last year's 104 offences and an increase of 6.10% compared to November's 82 offences Over previous rolling 12 months there were 905 offences, this is a decrease of 37.97% compared to last year's 1,459 offences.

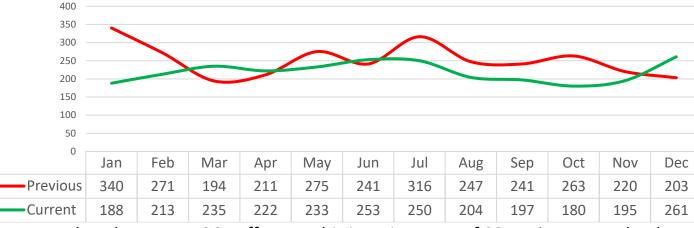
Peak Day & Times

Thursday (18) between 1800-1900hrs Friday (15) between 1700-1800hrs



Drug Possession

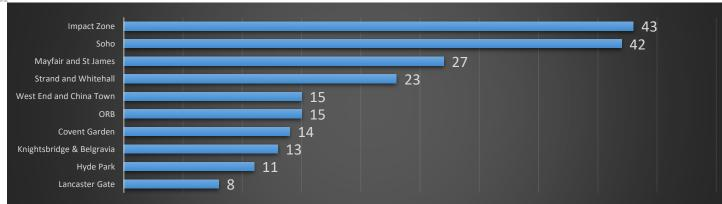




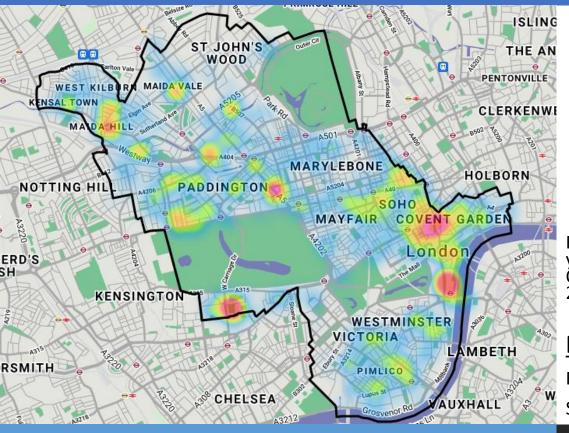
For December there were 261 offences, this is an increase of 28.57% compared to last year's 203 offences and an increase of 33.85% compared to November's 195 offences Over previous rolling 12 months there were 2,631 offences, this is a decrease of 12.94% compared to last year's 3,022 offences.

Peak Day & Times

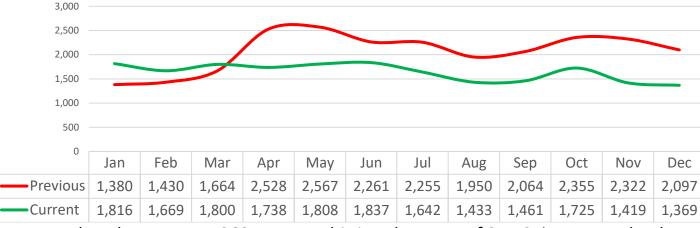
Friday (59) between 0000-0400hrs / 1700-1900hrs / 2200-0000hrs Thursday (53) between 1500-2000hrs / 2300-0000hrs



Anti Social Behaviour



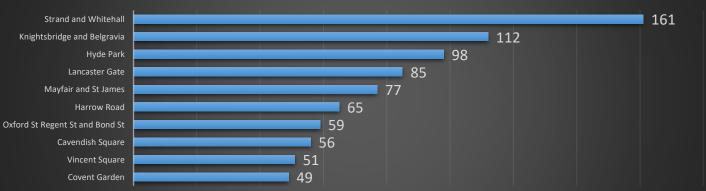
Category	Count
Environmental	23
Nuisance	1239
Personal	108



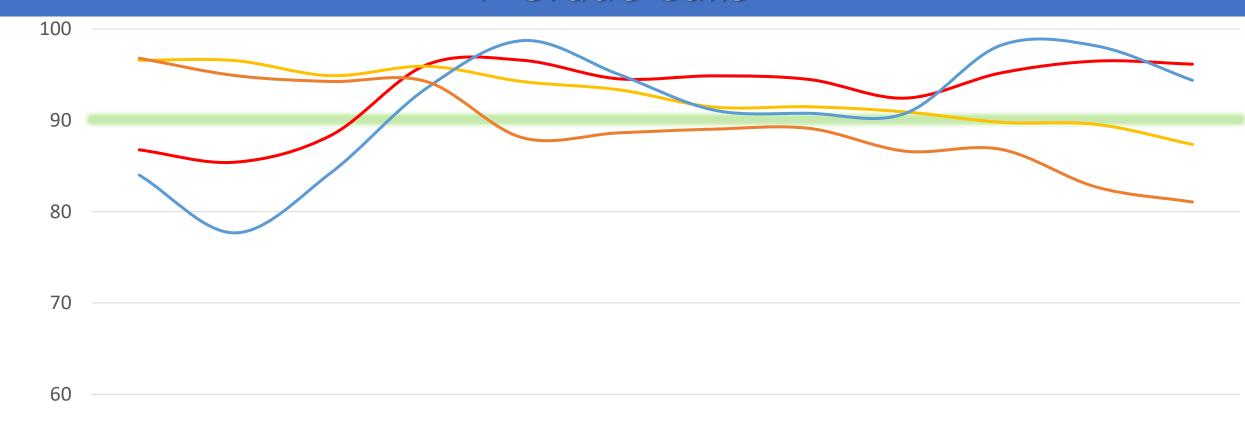
For December there were 1,369 reports, this is a decrease of 34.72% compared to last year's 2,097 reports and a decrease of 3.52% compared to November's 1,419 reports. Over previous rolling 12 months there were 19,717 reports, this is a decrease of 20.73% compared to last year's 24,873 reports.

Peak Day & Times

Friday (252) between 1000-1200hrs / 1300-2200hrs Sunday (237) between 0000-0100hrs / 2100-0000hrs



'I' Grade Calls



50												
30	Jan	Feb	Mar	Apr	May	Jun	Jul	Aug	Sep	Oct	Nov	Dec
—Previous	86.76	85.41	88.34	96.08	96.58	94.55	94.87	94.47	92.43	95.19	96.49	96.15
—Current	96.58	96.54	94.89	95.92	94.25	93.36	91.46	91.49	90.93	89.79	89.56	87.37
—DA Prev	84	77.67	84.25	93.52	98.74	95.07	91.13	90.77	90.76	98.23	98.15	94.39
—DA Curr	96.8	94.9	94.25	94.24	88.1	88.62	89.03	89.11	86.62	86.82	82.68	81.05

OFFICIAL

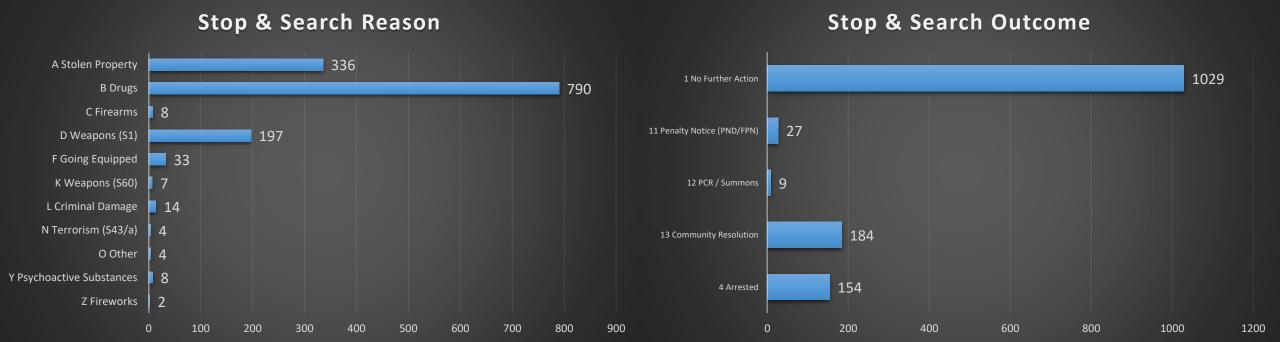


METROPOLITAN POLICE

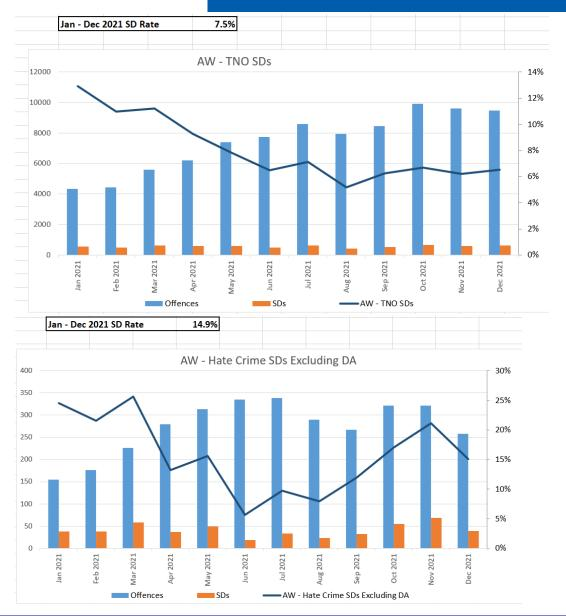
Stop & Search

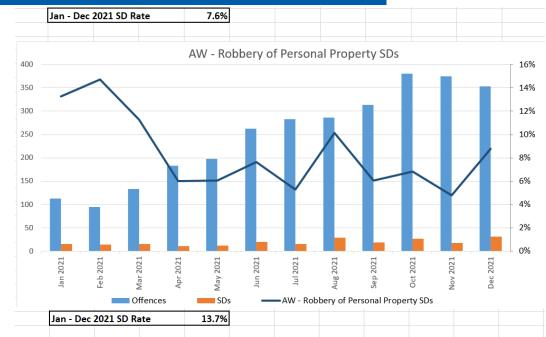


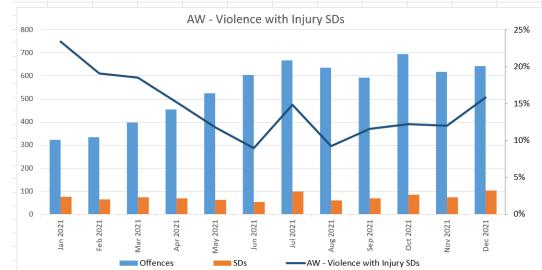
0	January	February	March	April	May	June	July	August	September	October	November	December
Previous	2248	1832	1329	1411	2284	1632	1779	1605	1368	1620	1396	1280
Current	1343	1727	1669	1402	1324	1390	1103	1250	1086	1141	1180	1403



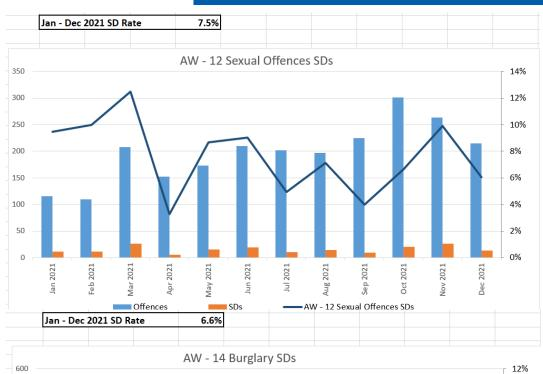
Sanctioned Detections

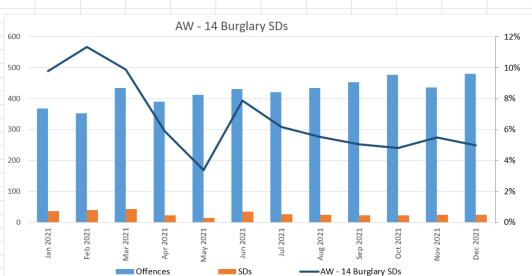


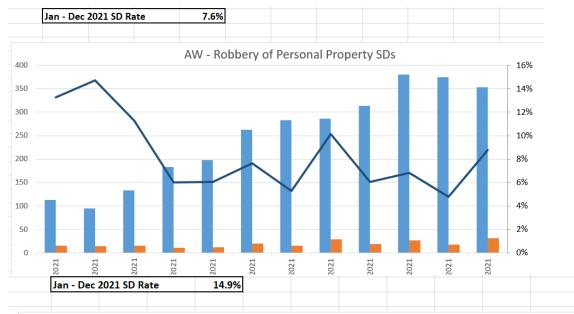


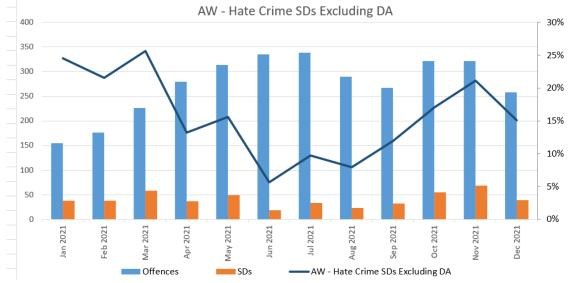


Sanctioned Detections









Sanctioned Detections

